# CUSTOMIZABLE SINGLE-AXIS SERVODRIVE CSA

0.0

Rev. -, April 2013

CUSTOMIZABLE SINGLE-AXIS SERVO DRIVE (FORMERLY DS2110) WITH INTEGRATED AXIS MOTION CONTROL FOR BRUSHLESS SERVO MOTORS AND ACTUATORS



Whenever the highest levels of motion control performance and design flexibility are required, you'll find Moog expertise at work. Through collaboration, creativity and world-class technological solutions, we help you overcome your toughest engineering obstacles. Enhance your products' performance. And help take your thinking further than you ever thought possible.

PRODUCT OVERVIEW	3
FEATURES	4
PERFORMANCE SPECIFICATIONS	5
TECHNICAL DATA	6
SUPPORT	13
ORDERING INFORMATION	14
ORDERING NOTES	15



This catalog is for users with technical knowledge. To ensure that all necessary characteristics for function and safety of the system are given, the user has to check the suitability of the products described herein. The products described herein are subject to change without notice. In case of doubt, please contact Moog.

For the most current information, visit www.moog.com/servomotorsanddrives

Moog is a registered trademark of Moog Inc. and its subsidiaries. All trademarks as indicated herein are the property of Moog Inc. and its subsidiaries.

©Moog Inc. 2013. All rights reserved. All changes are reserved.

### **PRODUCT OVERVIEW**

#### Servo Drive Control Solution

Higher performing machinery equates to real advantages in productivity and profitability for any manufacturing line. Servo Drives are crucial to production capabilities in the plastics, metal forming, flight simulation and power generation industries to name a few. When choosing a Servo Drive, you want one known for dependability and accurate control in all applications. The CSA Servo Drive is a proven unit that delivers consistent high dynamic performance control accuracy and versatility. This Servo Drive is ideal for applications requiring integrated axis motion control. This is a new generation of the former DS2110 Servo Drive with many upgrades to this proven design.

#### MEETING YOUR TOUGHEST MACHINE CHALLENGES

The CSA Servo Drive represents the highest level of control accuracy, dynamic performance and reliability in a user friendly configuration that can adapt to all your motion control and performance needs.

#### Easy installation and maintenance

CSA's user friendly installation allows you to get up to speed quickly while the maintenance program lets you stay at full production.

#### Control accuracy and dynamic performance

Complete customization gives you that edge in production so sought after in manufacturing today. Precise control is gained through state-of-the-art fieldBus interfaces, 16-bit analog to digital sampling and low drift current sensors.

#### **Production reliability**

Take advantage of increased capacity by eliminating downtime. The CSA keeps you productive with the ability to operate a broad range of brushless servo motors giving you the adaptability you need along with an easy to use motion template for electro-mechanical actuators.

#### Complete machine adaptability

Adaptability means you are prepared for future changes. The CSA Servo Drive gives you the ability to adapt with a high speed interface, universal fieldBus acceptance and motor feedback supported through resolver, high resolution, interpolated sin/cos encoder, or incremental and commutation track encoder feedback.

# PRODUCT OVERVIEW

#### COMPLETE FLEXIBILITY

The CSA Servo Drive gives you integrated axis motion control in a self contained, customizable, and fully digitized stand-alone unit. Custom applications are achieved with model-based control templates that allow parameterization of motion limits, command profiles and closed-loop gains. Precision motion is implemented with closed-loop position and velocity control. Maximum motor efficiency is maintained by the field oriented DQ current control loops that produce optimum torque/amp output. All loops and trajectory generation are processed up to 8 kHz for true real-time control.

The CSA is your answer when the highest levels of motion control performance and design flexibility are required. Through collaboration, creativity and world-class technological solutions, Moog helps you overcome your toughest engineering obstacles.

DESIGNED FOR HIGH PERFORMANCE APPLICATIONS

Put the CSA on your motion control challenges and see how one Servo Drive with a comprehensive range of performance features can tackle your most demanding applications.

**Ease of use through a comprehensive windows based Graphical User Interface (GUI).** The GUI gives you control model downloading, configuration and application parameters plus system tuning/diagnostics.

**Automatic phasing and error detecting** features allow you to fine tune your operation even further.

**Support for multiple communication protocols** via the fieldBus gives you adaptability. Supported fieldBuses include DeviceNet, EtherCat, Ethernet IP and 16-bit Analog I/O.

**Flexible performance** supports several feedback devices including Stegmann Hiperface absolute encoders, Hedenhain Endat 2.1 and 2.2 absolute encoders, incremental encoders with commutation tracks and 2 to 24 pole resolvers.

**The ability to monitor drives** and control them via a Digital I/O allows you the total customization you need. In addition to the Motor Brake control output and Drive Ready output there are seven programmable digital inputs and three programmable outputs.

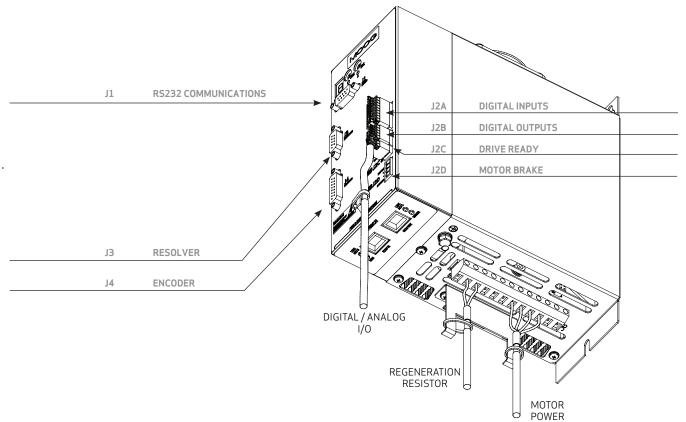
# FEATURES

Electrical Characteristics			
Power supply	3-phase, 65 Vac to 510 Vac, 1 phase, 103 to 243 Vac		
Auxiliary power supply	24 Vdc, 2 A		
PWM Frequency	8 kHz		
Position control loop Frequency	8 kHz		
Speed control loop frequency	8 kHz		
Continuous / peak output current	3 A/11 A to 140 A/300 A		
Certifications include			
	UL, CE, ODVA		
Environmental data			
Operating ambient temperature	0 to 40 °C		
Storage Temperature	-25 to +55 °C		
Thermal Protection	70 °C with de-rating		
Ingress Protection	IP20		
Protection			
	Servo Motor and Servo Drive over temperature		
	Out of tolerance power supply detection		
	Encoder/Resolver missing signal detection		
	Output Open/Short circuit detection		
	I <sup>2</sup> T limiting		
	Thermal foldback		

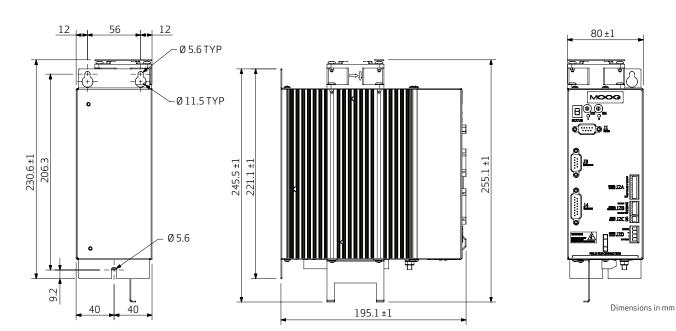
Code (*)	Туре	Nominal (Arms)	Max (Arms)	Peak (A)	Mass (kg)	Size
G362-003	3/11	3	8	11	2.7, 4.5	micro A
G362-006	6/22	6	16	22	2.7, 4.5	micro A
G362-008	8/22	8	16	22	4.5	А
G362-014	14/42	14	29	42	6	В
G362-020	20/45	20	31	45	10	С
G362-025	25/70	25	49	70	10	С
G362-030	30/90	30	63	90	10	С
G362-050	50/140	50	99	140	22	D
G362-060	60/180	60	127	180	22	D
G362-100	100/300	100	212	300	30	E
G362-140	140/300	140	212	300	30	F

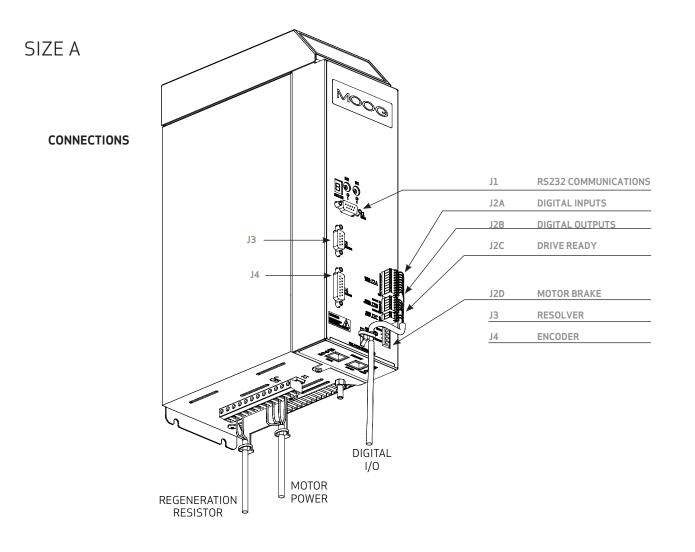
# SIZE MICRO A

CONNECTIONS

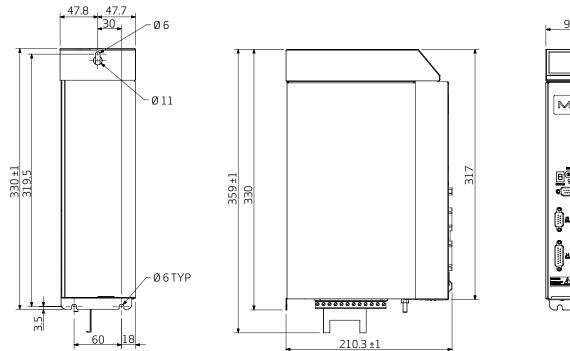


DIMENSIONS



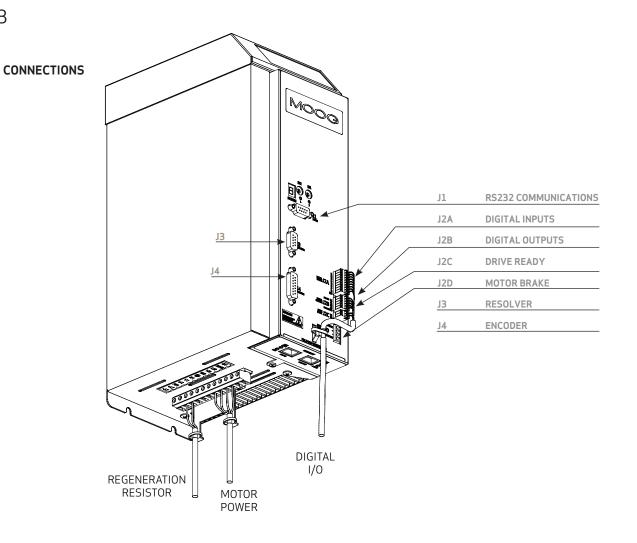


#### DIMENSIONS



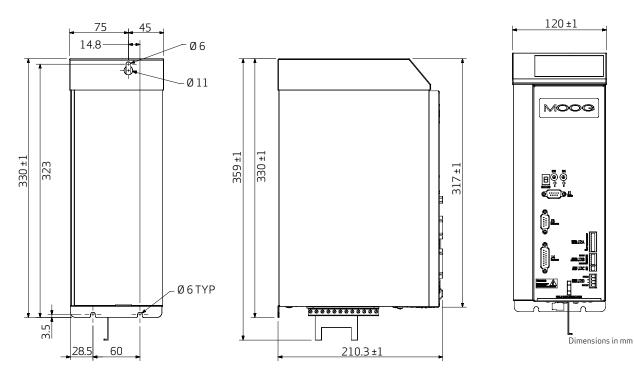


SIZE B

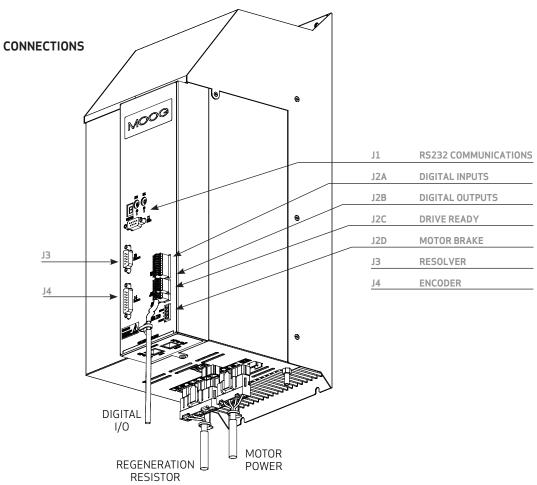


#### DIMENSIONS

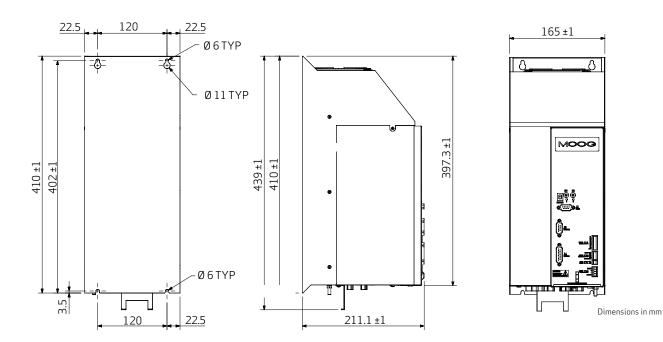
.



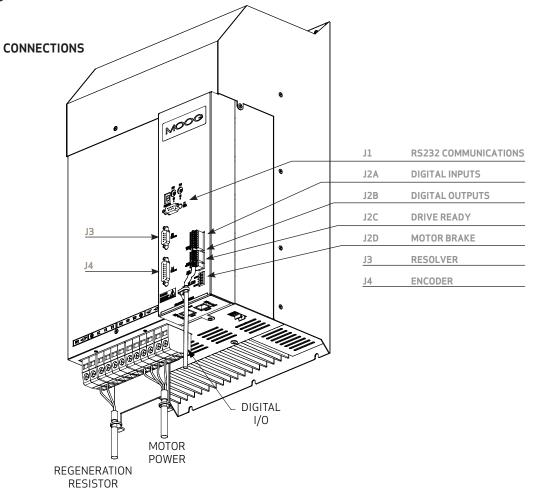
SIZE C



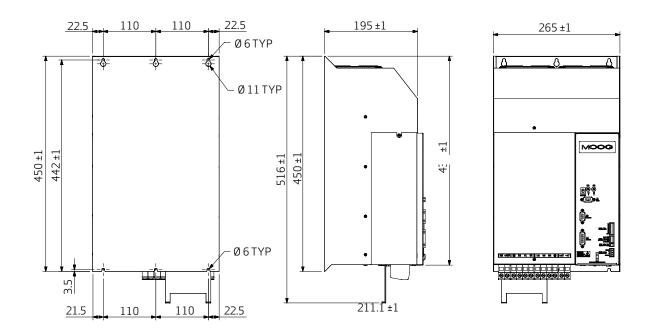
#### DIMENSIONS

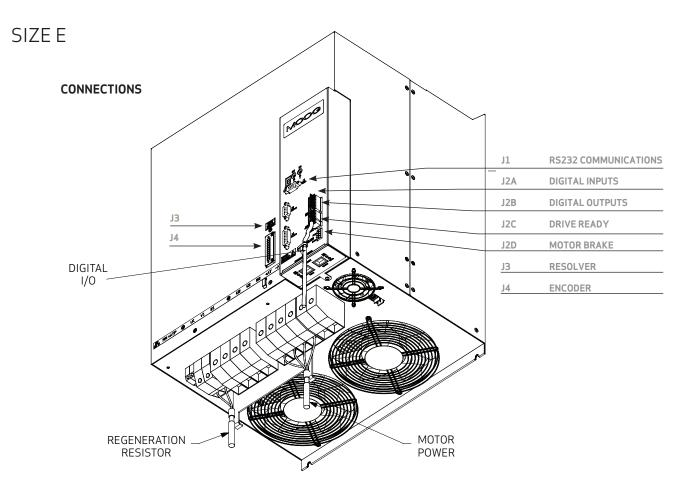


SIZE D

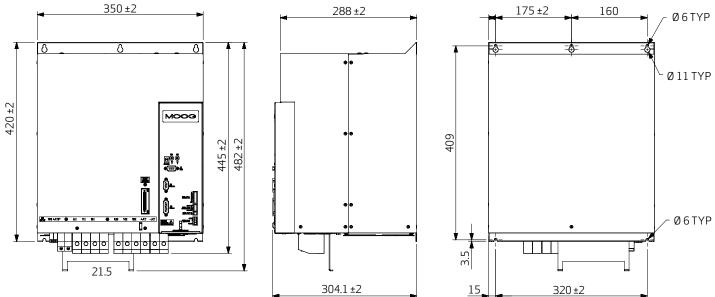


DIMENSIONS

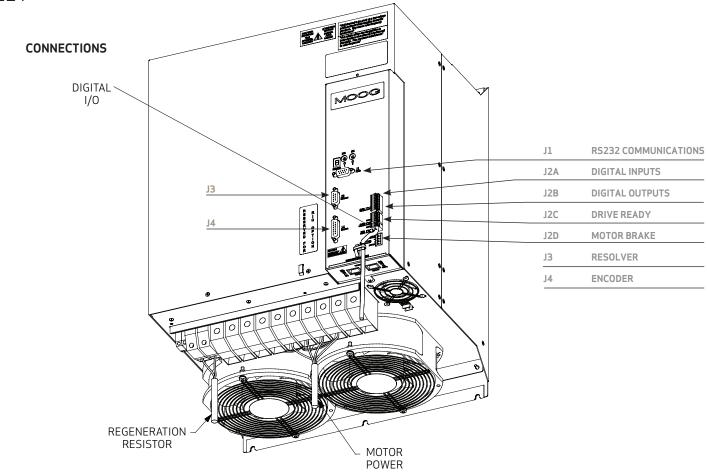




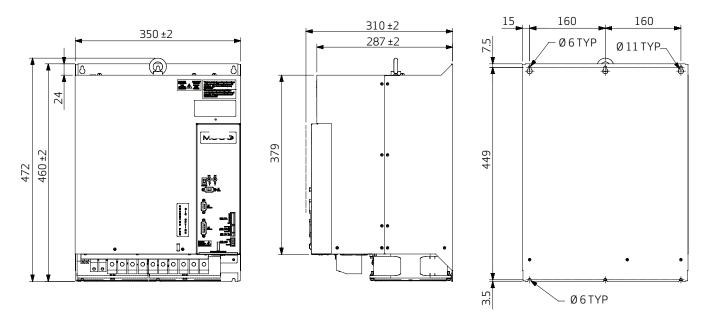
DIMENSIONS



SIZE F



DIMENSIONS



# **GLOBAL SUPPORT**

Moog Global Support is our promise to offer world-class Repair and Maintenance Services delivered expertly by our trained technicians. With the reliability only available from a leading manufacturer with facilities around the world, Moog offers you service and expertise you can count on to keep your equipment operating as it should.

# This promise offers many benefts to our customers including:

- Reduce your downtime by keeping critical machines running in peak performance
- Protect your investment by ensuring reliability, versatility and long-life of products
- Better plan your maintenance activities and make systematic upgrades
- Leverage our fexible programs to meet unique service requirements of your facility

#### Look to Moog for global support including:

- Repair services using OEM parts are performed by trained technicians to the latest specifications
- Stock management of spare parts and products to prevent unplanned downtime
- Flexible programs, tailored to your needs such as upgrades, preventative maintenance and annual/ multiyear contracts
- On-site services bring the expertise to you, providing quicker commissioning, set-up and diagnostics
- Access to reliable services that are guaranteed to offer consistent quality anywhere in the world

For more information on Moog Global Support, visit www.moog.com/industrial/service.



### **ORDERING CODE**

100	del Design St	tatus		
otion	Descrip	tion		
E	Enginee	neering		
- (Dash) Released				
ower Stage	e/Drive Size			
Opti	ion	Acont/Apk	Si	ize
003	3	3/11	mic	cro A
006	6	6/22	mic	cro A
X08	8	8/22		A
014		14/42		В
020		20/45		С
025		25/70		С
030		30/90		C
050		50/140		D
060		60/180	_	D
100		100/300		E
140				
		140/300		F
	•	140/300		F
	5	140/300		F
ardware Co	onfiguration			F
<b>ardware Co</b> Opti	onfiguration			F
	onfiguration		tion	F
Opti	onfiguration	Descript	tion bus	F
Opti 0	onfiguration	Descript No field	tion bus ed	F
Opti 0 1	onfiguration	Descript No field Reserve	tion bus ed ed	F
Opti 0 1 2 3 4	onfiguration	Descript No field Reserve Reserve Reserve Devicen	tion bus ed ed ed ed net	
Opti 0 1 2 3 4 5	onfiguration	Descript No field Reserve Reserve Reserve Devicen 16-bit Analog	tion bus ed ed ed ed net ±10 V IO	)
Opti 0 1 2 3 4	onfiguration	Descript No field Reserve Reserve Reserve Devicen 16-bit Analog 16-bit Analog	tion bus ed ed ed ed tet (±10 V IO - 20 mA I	)
Opti 0 1 2 3 4 5 6 6 7 8	ion ion 2 3 4 5 5 5 5 5 5 5 5 5 5 5 5 5 5 5 5 5 5	Descript No field Reserve Reserve Devicen 16-bit Analog 16-bit Analog 10 16-bit Analog ±10 EtherC.	tion bus ed ed ed tet ±10 V IO - 20 mA I V 0 - 20 m AT	)
Opti 0 1 2 3 4 5 6 7 7 8 9 9	ion ion 2 2 3 4 5 7 8 8 8 8 8 8 8 8 8 8 8 8 8 8 8 8 8 8	Descript No field Reserve Reserve Devicen 16-bit Analog 16-bit Analog 1 16-bit Analog 1 16-bit Analog 2 10-bit Analog 2 16-bit Analog 2 16-bit Analog 2 16-bit Analog 2 16-bit Analog 2 16-bit Analog 2 EtherCo	tion bus ed ed ed ±10 V IO - 20 mA I V O - 20 m AT t IP	)
Opti 0 1 2 3 4 5 6 7 8	ion ion 2 2 3 4 5 7 8 8 8 8 8 8 8 8 8 8 8 8 8 8 8 8 8 8	Descript No field Reserve Reserve Devicen 16-bit Analog 16-bit Analog 10 16-bit Analog ±10 EtherC.	tion bus ed ed ed ±10 V IO - 20 mA I V O - 20 m AT t IP	)
Opti 0 1 2 3 4 5 6 6 7 7 8 9 9	ion ion 2 2 3 4 5 7 8 8 8 8 8 8 8 8 8 8 8 8 8 8 8 8 8 8	Descript No field Reserve Reserve Devicen 16-bit Analog 16-bit Analog 1 16-bit Analog 1 16-bit Analog 2 10-bit Analog 2 16-bit Analog 2 16-bit Analog 2 16-bit Analog 2 16-bit Analog 2 16-bit Analog 2 EtherCo	tion bus ed ed ed ±10 V IO - 20 mA I V O - 20 m AT t IP	)
Opti 0 1 2 3 3 4 5 5 6 6 7 7 8 8 9 9 A	bonfiguration   ion   j	Descript No field Reserve Reserve Devicen 16-bit Analog 16-bit Analog 1 16-bit Analog 1 16-bit Analog 2 10-bit Analog 2 16-bit Analog 2 16-bit Analog 2 16-bit Analog 2 16-bit Analog 2 16-bit Analog 2 EtherCo	tion bus ed ed ed ±10 V IO - 20 mA I V 0 - 20 m AT t IP ed	)
Opti 0 1 3 4 5 6 7 8 9 9 4 6 7 8 8 9 9 4 8	onfiguration	Descript No field Reserve Reserve Devicen 16-bit Analog 16-bit Analog ±10 16-bit Analog ±10 EtherC. Ethernet Reserve	tion bus ed ed ed ±10 V IO - 20 mA I V 0 - 20 m AT t IP ed	)
Opti 0 1 3 4 5 6 7 8 9 4 5 6 7 8 8 9 9 0 8	onfiguration	Descript No field Reserve Reserve Devicen 16-bit Analog 16-bit Analog ±10 16-bit Analog ±10 Ethernet Reserve t and 24V Fan Option	tion bus ed ed ed tat 20 mA I V 0 - 20 m AT t IP ed	) IO nA IO
Opti 0 1 2 3 4 5 6 7 8 9 A 8 9 A 8 8 9 0 7 8 8 9 0 1	onfiguration	Descript No field Reserve Reserve Devicen 16-bit Analog 16-bit Analog ±10' EtherC. Ethernet Reserve t and 24V Fan Option cription alled and Fan Option	tion bus ed ed ed ±10 VIO - 20 mA I VO - 20 m AT t IP ed Not Installo	) IO nA IO alled led
Opti 0 1 2 3 4 5 6 7 8 9 4 5 6 7 7 8 8 9 9 A 8 9 0 1 1 2	erlock Circuit	Descript No field Reserve Reserve Devicen 16-bit Analog 16-bit Analog ±10 \ EtherC. Ethernet Reserve t and 24V Fan Option cription alled and Fan Option stalled and Fan Option	tion bus ed ed ed tet 20 mA I V 0 - 20 m AT t IP ed Not Installo ot Installo	) IO mA IO alled led
Opti 0 1 2 3 4 5 6 7 8 9 A 8 9 A 8 8 9 0 A 8 8 9 0 1	rlock Circui RIC Not Instal RIC Not Instal RIC Instal RIC Instal	Descript No field Reserve Reserve Devicen 16-bit Analog 16-bit Analog ±10' EtherC. Ethernet Reserve t and 24V Fan Option cription alled and Fan Option	tion bus ed ed ed t10 V IO - 20 mA I V 0 - 20 m AT t IP ed Not Installed on Installed Installed Installed	) IO mA IO alled led led

Turn to page 15 for related notes.

## NOTES

1. Users must be experienced/qualified in the use of this product range before building products from this drawing.

2. The 'x' in the power stage/drive size option for the 03, 04, 06 and 08 drive sizes can mean:

Value in x:	Description	
A	Size A, no internal regen resistor	
R	Size A, with internal regen resistor	

3. External regen resistors for all drive sizes are to be ordered and supplied separately using:

Drive Size (ACONT/APK)	Regen Description	Kit Order <i>#</i>
3/11 and 6/22	120 OHM/100 Watt	CA63569-009
8/22	51 OHM/200 Watt	CA63569-002
14/42	33 OHM/250 Watt	CA63569-004
20/45, 25/70, and 30/90	12 OHM/370 Watt	CA63569-005
50/140 and 60/80	10 OHM/750 Watt	CA63569-006
100/300	3.9 OHM/1000 Watt	CA63569-007
140/300	3.0 OHM/1500 Watt	CA63569-008

4. Restart interlocks circuit ONLY available on -100 and -140 power stage options.

5. External 24V fan connector ONLY available on  $-100\ power$  stage option.

46 Applies to  $\mu$ A size only. Form, fit and function different from  $\mu$ A options 0 - 3.

 $\overline{2}$  Reference bill of material for hardware revision detail.

8 Conformal coating shall be applied to all printed circuit board assemblies as defined in the bill of materials.

# TAKE A CLOSER LOOK.

Moog designs a range of products that complement the performance of those featured in this catalog. Visit our website for more information or contact the Moog facility nearest you.

Argentina +54 11 4326 5916 info.argentina@moog.com

Australia +61 3 9561 6044 info.australia@moog.com

Brazil +55 11 3572 0400 info.brazil@moog.com

Canada +1 716 652 2000 info.canada@moog.com

China +86 21 2893 1600 info.china@moog.com

Finland +358925172730 info.finland@moog.com

France +33 1 4560 7000 info.france@moog.com

Germany +4970316220 info.germany@moog.com

Hong Kong +852 2 635 3200 info.hongkong@moog.com

#### www.moog.com/industrial

India +91 80 4057 6666 info.india@moog.com

Ireland +353 21 451 9000 info.ireland@moog.com

Italy +39 0332 421 111 info.italy@moog.com

Japan +81 46 355 3767 info.japan@moog.com

Korea +82 31 764 6711 info.korea@moog.com

Luxembourg +352 40 46 401 info.luxembourg@moog.com

The Netherlands +31 252 462 000 test@moog.com

Norway +47 6494 1948 info.norway@moog.com

Russia +7 8 31 713 1811 info.russia@moog.com Singapore +65 677 36238 info.singapore@moog.com

South Africa +27 12 653 6768 info.southafrica@moog.com

Spain +34 902 133 240 info.spain@moog.com

Sweden +46 31 680 060 info.sweden@moog.com

Switzerland +41 71 394 5010 info.switzerland@moog.com

Turkey +90 216 663 6020 info.turkey@moog.com

United Kingdom +44 168 429 6600 info.uk@moog.com

USA +1 716 652 2000 info.usa@moog.com

Moog is a registered trademark of Moog Inc. and its subsidiaries. All trademarks as indicated herein are the property of Moog Inc. and its subsidiaries.

©2013 Moog Inc. All rights reserved. All changes are reserved.

Customizable Single-Axis Servo Drive CSA TJW/PDF/Rev. -, April 2013, Id. CDL38187-en

